

## Sportshall

	Sportshall Count	/ League 2019/20				Track -	ndividua						F	ield	Jumps									Field -	Throws		
10 No	wember 2019	Under 11 - Girls	2 Lap Race	4 Lap	Race	Individual Track 3	Individual Track 4	Individual Track S	Individual Track 6	Speed Bounce	Standin		Standing		Vertical J	lump	High Jump	Jumps	6	Chest P	ush	Shot Pu	ut	Soft Javelin	Throws 4	Throws 5	Throws 6
ło	Name	Club	Time Pos	Time	Pes	Time Pos	Time Pos	Time Po		Bourses Pos	Dist			Pos	Height	Pes	Height Pos	Perf	Pos	Dist	Pos	Dist	Pos	Dist Pos	Perf Pos	Dist Pos	Perf Pos
55	Abigai  Meyer	West Cheshire	29,50 N S		Ш						1,74				38	A 4											
56	Ava Redmond	West Cheshire	33.10 N S								1.30	N S								2.75	NS						
57	Beth Manson	West Cheshire	29.40 B 2							40	1.55	B 1															
58	Daisy Ross Maddock	West Cheshire	27.90 N S							41 N S			4.28	NS													
459	Edith Storey	West Cheshire	31.00 N S								1.48	NS			34 1	NS											
460	Eleanor Wheeler	West Cheshire	30.60 N S							1	1.52	NS								4.25	NS						
461	Emma Bradley	West Cheshire	29.90 N S												35					4.75							
462	Esme Graham	West Cheshire	27.80 A 3								1.90	A 4								5.75	B 1						
463	Faith Gambles Barlow	West Cheshire	27.90 N S							40 N S					36 1	в 3											
464	Grace Andrews	West Cheshire	30.60 N S		111					29 N S										3.75							
465	Grace Fairweather	West Cheshire	28.50 N S		111					43			4.68														
466	Jessica Owen	West Cheshire	29.70 N S							41 N S	1.62																
467	Kadie Gledhi	West Cheshire	29.00 N S		111						1.54	NS								4.50	NS						
468	Mae Grant	West Cheshire		61,80	B 2					43 B 2			4.70	B 2													
469	Moly Fields	West Cheshire	28.00 N S		+++					49 N S	1.58	N S															
471	Ursuja Archer	West Cheshire	28.10 N S							52 A 2			4.36														
472	Isla Entwistle	West Cheshire		59.50	A 4								5.38	A 3		-				5.75	A 1						
563	Ava Williamson	WESPA	27.20 A 2		111					53 B 1			5,36	B 1													
564	Emma Hull	WESPA		60.50	B 1					45 N S	1.66	B 3															
565	sla Pastor	WESPA		58.80	A 3					53 A 1					39 1	B 1											
566	Raxy Ford	WESPA	28.50 N S		+++						1.82	A 5	5.14														
567	Rosa Walklett	WESPA	27.90 B 1										5,42	A 2	46 .	A 1											
568	Miranda Fludger	WESPA	28.50 N S							51			4.62	NS													
569	Ruby Williamson	WESPA	31.20 N S		111					40 N S				T.	30												
570	Emily Hughes	WESPA	28.40 N S										5.00														
	Lucia Rodrigues	WESPA	28.30 N S		+++					51					36 1	NS											
573	Lucia Khanijay	WESPA	29.50 N S		111					48 N S	1.66	N S															
_	Ava Swift	WESPA.	29.50 N S		111							NS				+				4.25	A 2						
	Lauren Holden	WESPA	29,60 N S		+++										39 1	NS				4,50	NS	-					
576	Chice Syrret	WESPA	28.30 N S		+++				1			+++	4.02	NS		+					NS	-					
	Ellie Barker	Warrington		56.30	A 1					46 A 3				A 1							+						
	sabe e Barker	Warrington	31.80 B 5	1	1 Ĥ					33 B 3				+÷		+				3.25	82						
	Myla Stocleton	Warrington	29.80 A 5		111							+++	3,32	в 4			$\vdash$			3,50	A 4						
	Abigail Adelani	Warrington		62.90	B 3						2.02	A 2			45	6.2		$\vdash$			+++	-	+++				

	Sportshall County	League 2019/20						т	ack -	Indiv	vidua												Field	- Jı	mps											Fie	id - T	hrows	3					
10 N	loverniber 2019	Under 11 - Girls	21.	p Race		4 Lup P	tace	indi Tri	ridual ick 3		Individual Track 4		ndividus Track 5		Indiv	ideal 34.6	Speed	Bound	•	tanding Jump		Standa Ja	ng Triper Imp	•	fertical	Jump	High	Jump	Ju	mpa 6	Chi	at Push	2	rot Put	50	ft Java <b>l</b> in		Throw	94	Thro	4 E W	п	hrows (	T
No	Name	Club	Time	Pe	18	Time	Pez	Time	Pos		Time Po	a 1	Time F	*ox	Time	Pes	Boune	• Po	1	Dist	Pos	Dist	Fox	1 Г	leight	Pos	Height	Pos	Pert	Pos	Dis	t Pos	Dis	g Pos	Die	ist Po	81	Perf	Pos	Dist	Pos	Pe	erf P	05
301	Georgia Cowley	Liverpod	28,3	0 A •	4 E	53,40	A 5			1 [								П	٦Г	1,94	A 3			1 [	35	A 5										П					П			
302	Isabella Fozard Bradley	Liverpod	29.9	0 В:	3					1Г				П			45	A	1 Г			4.86	A 5	1 [																				Π.
303	Olivia Chow	Liverpod			1	57.40	B 5			1Г								T	1	1.69	B 2			1 [	33	B 4																		Π.
346	Erin Griffin	Southport Waterloo	27.1	0 N 1	S [	57.60	A 2			1 [		76		П				Т	٦Г			5.10	A 4	1 [	39	B 1																		Π.
347	Renee Adams	Southport Waterloo	25,9	0 A ·	1 5	57,30	NS			1 [		1		П				П	٦Г	2.09	A 1			1 [	43	A 3																		Π.
348	Isabel Murray	Southport Waterloo	30.2	0 В	4 E	34.10	NS			1Г				П			39	AS	1			4.54	8 3	11																				
349	Esme McNally	Southport Waterloo	29.5	0 N :	sε	\$7.00	B 4			1 [									][	1.35	NS			10							3.7	5 A 3												

Sportshall County	League 2019/20			Track -	ndividua					Field -	Jumps					Field -	Throws		
10 November 2019	Under 11 - Gi	S 2 Lap Race	4 Lap Race	Individual Track 3	Individual Track 4	Individual Track 5	Individual Track 6	Speed Bounce	Standing Long Jump	Standing Triple Jump	Vertical Jump	High Jump	Jumps 6	Chest Push	Shot Put	Soft Javalin	Throws 4	Throws 5	Throws 6
No Name	Club	Time Pos	Time Pos	Time Pos	Time Pes	Time Pes	Time Pes	Bounces Pos	Dist Pos	Dist Pox	Height Pos	Height Pos	Perf Pos	Dist Pos	Dist Pos	Dist Pes	Perf Pos	Dist Pos	Perf Pos

Sportshall County	League 2019/20			Track -	ndividua					Field -	Jumps					Field -	Throws		
10 November 2019	Under 11 - Gi	S 2 Lap Race	4 Lap Race	Individual Track 3	Individual Track 4	Individual Track 5	Individual Track 6	Speed Bounce	Standing Long Jump	Standing Triple Jump	Vertical Jump	High Jump	Jumps 6	Chest Push	Shot Put	Soft Javalin	Throws 4	Throws 5	Throws 6
No Name	Club	Time Pos	Time Pos	Time Pos	Time Pes	Time Pes	Time Pes	Bounces Pos	Dist Pos	Dist Pox	Height Pos	Height Pos	Perf Pos	Dist Pos	Dist Pos	Dist Pes	Perf Pos	Dist Pos	Perf Pos

Sportshall County	League 2019/20			Track -	ndividua					Field -	Jumps					Field -	Throws		
10 November 2019	Under 11 - Gi	S 2 Lap Race	4 Lap Race	Individual Track 3	Individual Track 4	Individual Track 5	Individual Track 6	Speed Bounce	Standing Long Jump	Standing Triple Jump	Vertical Jump	High Jump	Jumps 6	Chest Push	Shot Put	Soft Javalin	Throws 4	Throws 5	Throws 6
No Name	Club	Time Pos	Time Pos	Time Pos	Time Pes	Time Pes	Time Pes	Bounces Pos	Dist Pos	Dist Pox	Height Pos	Height Pos	Perf Pos	Dist Pos	Dist Pos	Dist Pes	Perf Pos	Dist Pos	Perf Pos

Sportshall County	League 2019/20			Track -	ndividua					Field -	Jumps					Field -	Throws		
10 November 2019	Under 11 - Gi	S 2 Lap Race	4 Lap Race	Individual Track 3	Individual Track 4	Individual Track 5	Individual Track 6	Speed Bounce	Standing Long Jump	Standing Triple Jump	Vertical Jump	High Jump	Jumps 6	Chest Push	Shot Put	Soft Javalin	Throws 4	Throws 5	Throws 6
No Name	Club	Time Pos	Time Pos	Time Pos	Time Pes	Time Pes	Time Pes	Bounces Pos	Dist Pos	Dist Pox	Height Pos	Height Pos	Perf Pos	Dist Pos	Dist Pos	Dist Pes	Perf Pos	Dist Pos	Perf Pos

Sportshall County	League 2019/20			Track -	ndividua					Field -	Jumps					Field -	Throws		
10 November 2019	Under 11 - Gi	S 2 Lap Race	4 Lap Race	Individual Track 3	Individual Track 4	Individual Track 5	Individual Track 6	Speed Bounce	Standing Long Jump	Standing Triple Jump	Vertical Jump	High Jump	Jumps 6	Chest Push	Shot Put	Soft Javalin	Throws 4	Throws 5	Throws 6
No Name	Club	Time Pos	Time Pos	Time Pos	Time Pes	Time Pes	Time Pes	Bounces Pos	Dist Pos	Dist Pox	Height Pos	Height Pos	Perf Pos	Dist Pos	Dist Pos	Dist Pes	Perf Pos	Dist Pos	Perf Pos

Sportshall County	League 2019/20			Track -	ndividua					Field -	Jumps					Field -	Throws		
10 November 2019	Under 11 - Gi	S 2 Lap Race	4 Lap Race	Individual Track 3	Individual Track 4	Individual Track 5	Individual Track 6	Speed Bounce	Standing Long Jump	Standing Triple Jump	Vertical Jump	High Jump	Jumps 6	Chest Push	Shot Put	Soft Javalin	Throws 4	Throws 5	Throws 6
No Name	Club	Time Pos	Time Pos	Time Pos	Time Pes	Time Pes	Time Pes	Bounces Pos	Dist Pos	Dist Pox	Height Pos	Height Pos	Perf Pos	Dist Pos	Dist Pos	Dist Pes	Perf Pos	Dist Pos	Perf Pos

No	Name	Chib	Time	Rank	Point
247	Renee Adams	Southport Waterloo	25.9	A 1	16
	Ava Williamson	WESPA	20.9	A 2	15
	Fame Graham	West Cheshire	27.8	A 3	14
	Georgia Cowley	Liverpod	28.3	A 4	13
	Mila Stocleton	Warrington	29,5	A 4	12
550	Rosa Wakidt	WESPA	27.9	B 1	8
	Beth Manson	WEOPA West Cheshire	27.9	8 2	7
322	sabella Fozard Bracley	Liverpod	29.4	B 3	6
322		Southport Waterloo	29.9	B 4	5
325	sabel e Barker	Warrington	30.2	8.5	
329	habere barke	wanngcor	31.6	-	•
		Lap Race - Non Scoring			
No	Name	Club	Time	NS	
346	Erin Griffin	Southport Waterloo	27.1	NS	
458		West Cheshire	27.9	N S	
412		West Cheshire	28	NS	
	Ruby Willemson	WESPA	31.2	NS	
446	Ava Redmand	West Cheshire	33.1	NS	
	Kade Glechi	West Cheshire	28	NS	
	Esme McNally	Southport Waterloo	29.5	NS	
425		West Cheshire	29.5	NS	
	Lauren Holden	WESPA	29.6	NS	
	Fleanor Wheeler	West Cheshire	30.6	NS	
	Faith Gambles Barlow	West Cheshire	27.9	NS	
	Ursula Archer	West Cheshire	28.1	NS	
	Lucia Rodrigues	WESPA	28.3	NS	
576	Chipe Syrret	WESPA	28.3	NS	
445	Grace Fairweather	West Cheshire		NS	
	Rox Ford	WESPA	28.5	NS	
555	Koxy Ford Miranda Fludger		28.5		
		WESPA	28,5	NS	
	Emma Bradley	West Cheshire	29,9	NS	
664	Grace Andrews	West Cheshire	30,6	NS	
	Emily Hughes	WESPA	20.4	NS	
	Lucia Khanijay	WESPA	29.5	NS	
	Ava Seit	WESPA	29.5	NS	
	Jessica Owen	West Cheshire	29.7	NS	
459	Edith Storey	West Cheshire	31	NS	
_					
_					
				-	

No	Name	Club	Time	Rank
219	Ellie Barker	Warrington	56,2	A 1
472		West Cheshire	59.5	A 4
554	Emma Hu	WESPA	60.5	8 1
340	Esme McNaly	Southport Waterloo	60.5	B 4
303	Olivia Chow	Liverpod	67.A	85
	Erin Griffin	Southport Waterloo	57.6	A 2
	Isla Pastor	WESPA	56.0	A 3
418	Mae Grant	West Cheshire	61.8	8 2
331	Abigai Addani	Warrington	62.9	83
301	Georgia Cowley	Liverood	63.4	AS
	course courty			
		4 Lap Race - Non Scoring		
No	Namo	Club	Time	NS
347	Renee Adams	Southport Waterloo	57.3	NS
348	sabel Murray	Southport Waterloo	64.1	NS
_				
				-
_				
_			_	
_				$\vdash$
_				$\vdash$
_				$\vdash$
				-
_				
_				
_				

		Speed Bounce			
	Name	Qub	Bounces	Rank	Points
202	Isabella Fozard Bradley	Liverpod	45	A 4	13
348		Southport Waterloo	39	A 5	12
229	sabelle Barker	Warrington	33	83	6
328	Ellie Barker	Warrington	45	A 3	14
471	Ursula Archer	West Cheshire	52	A 2	15
458	Mae Grant	West Cheshire	43	82	7
445	Grace Fairweather	West Cheshire	43		
457	Beth Manson	West Cheshire	40		
565	Ists Pastor	WESPA	53	A 1	16
561	Ava Williamson	WESPA	53	8.1	8
558	Miranda Fludger	WESPA	51		
	Lucia Rodrigues	WESPA	51		
_					_
_					
_					
	Sp	eed Bounce - Non Scori	19		
	Name	Club	Bounces	NS	
469		West Cheshire	49	NS	
58	Daisy Ross Maddock	West Cheshire	41	NS	
44	Grace Andrews	West Cheshire	29	NS	
446	Jessica Owen	West Cheshire	- 41	NS	
554	Emma Hu	WESPA.	45	NS	
73	Lucia Khanijay	WESPA	48	NS	
16.9	Ruby Williamson	WESPA	40	NS	
	Faith Gambles Barlow	West Cheshire	40	NS	

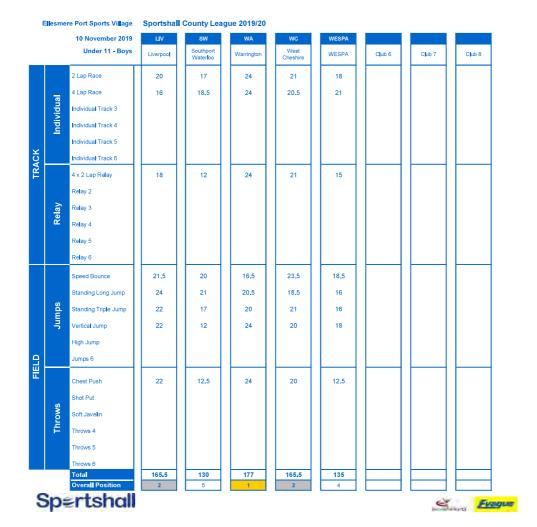
	Name	Club	Distance	Rank	Poin
301	Georgia Cowley	Liverpod	1.94	A 3	14
203	Olvia Chow	Liverpod	1.69	B 2	7
347	Renee Adams	Southport Waterloo	2.02	A 1	16
331	Abigai Adelani	Warrington	2.02	A 2	15
455	Abigal Meyer	West Cheshire	1.76		
462	Esme Graham	West Cheshire	1.90	A 4	13
457	Beth Manson	West Cheshire	1,89	B 1	8
405	Jessica Owen	West Cheshire	1.62		
664	Emma Hu	WESPA	1,66	83	6
595	Roxy Ford	WESPA	1,82	A 5	12
	S	tanding Long Jump - Non So	Distance	NS	
			Const		
No					
460	Eleanor Wheeler	West Cheshire	1,52	NS	
490 455	Eleanor Wheeler Ava Redmond	West Cheshire	1.52	NS	
460 455 467	Eleanor Wheeler Ava Redmond Kadle Glechill	West Cheshire West Cheshire	1.52 1.30 1.54	N S	
490 455 487 459	Eleanor Wheeler Ava Redmond Kadle Gledhill Edith Storey	West Cheshire West Cheshire West Cheshire	1.52 1.30 1.54 1.40	N S N S N S	
460 455 467 459 463	Eleanor Wheeler Ava Redmond Kadle Glechill Edith Storey Molly Fields	West Cheshire West Cheshire West Cheshire West Cheshire	1.52 1.30 1.54 1.48 1.58	N S N S N S	
490 455 487 459	Eleanor Wheeler Ava Redmond Kadle Gledhill Edith Storey	West Cheshire West Cheshire West Cheshire	1.52 1.30 1.54 1.40	N S N S N S	

	Name	Club	Distance (m)	Rank	Points
302	sabella Fozard Bradley	Liverpoo	4,86	A 5	12
346	Erin Griffin	Southport Waterloo	5,10	A 4	13
348	sabe Murray	Southport Waterloo	4,54	B 3	6
328	E ie Barker	Warrington	5,50	A 1	16
330	Myla Stocleton	Warrington	3.32	B 4	5
471	Ursula Archer	West Cheshire	4,36		
468	Mae Grant	West Cheshire	4,70	B 2	7
472	sia Entwistle	West Cheshire	5,38	A 3	14
465	Grace Fairweather	West Cheshire	4,68		
567	Rosa Waldett	WESPA	5,42	A 2	15
563	Ava Williamson	WESPA	5,26	B 1	8
670	Emily Hughes	WESPA	5,40		
:66	Roxy Ford	WESPA	5.14		
	2101	nding Triple Jump - Non S			
No	Name	Chib	Distance	NS	
			(m)		
458 576 563	Deiry Ross Meddook Chice Syvret Miranda Fludger	West Cheshire WESPA WESPA	4.28 4.02 4.62		N S N S

	Name	Club	Distance (cm)		Point
301	Georgia Cowley	Liverpod	35	A 5	12
303	Olivia Chow	Liverpoo	33	B 4	5
346	Erin Griffin	Southport Waterloo	33	B 1	7.5
347	Renee Adams	Southport Waterloo	43	A 3	14
331	Abigai Adelani	Warrington	45	A 2	15
455	Abigal Meyer	West Cheshire	38	A 4	13
463	Faith Gambles Barlow	West Cheshire	36	B 3	6
461	Emma Bracley	West Cheshire	35		_
695	Isla Pastor	WESPA	39	B 1	7.5
563	Ruby Williamson	WESPA	30		
567	Rosa Walitett	WESPA	45	A 1	16
	v	ertica] Jump - Non Scorin	9		
	Name	Club	Distance	NS	
575	Lauren Holden	WESPA	39	NS	
572	Lucia Rodrigues	WESPA	36	NS	
450	Edith Storey	West Cheshire	34	N S	



		4 x 1 Re	2 Lap alay	Re	ay 2	Re	ay 3	Re	ay 4	Re	ay 5	Rel	ay 6
	Team	Time in secs	Rank / Points	Time in secs	Rank / Points								
æ	Liverpool												
ms	Southport Waterloo	112,70	3 18										
WA	'Warrington	116.60	4										
MC	West Cheshire	110.00	1 24										
MESPA	WESPA	110.20	2 21										
	Club 6												
	Club 7												
	Club 8												



## Spertshol

Sportshall Count	y League 2019/20				Track -	ndividua							Fie	d - J	umps					Field-	Throws				
10 November 2019	Under 11 - Boys	2 Lap Race	4 Lap	Race	Individual Track 3	Individual Track 4	Individual Track 5	Individual Track 6	Speed	Bounce	Standing		Standing Tri Jump	i p <b>li</b> e	Vertical Jump	High Jump	Jumps 6	Chest Push	Shot Put	Soft Javelin	Throws	•	Throws		Throws 6
No Name	Club	Time Po	Time	Pes	Time Pos	Time Pes	Time Pes	Time Pes	Bounce	Pos	Dist	Pos	Dist P	98	Height Pos	Height Pos	Perf Pos	Dist Pos	Dist Pos	Dist Pos	Perf F	203	Dist	701	Perf Por
445 Dylan Gledhil	West Cheshire	30.00 N S									1.27	NS						4.25							
446 Evan Miller	West Cheshire	27.50 N S									1.48	NS						4.75 N S	1						
447 Nosh Woolgar	West Cheshire		59.30	A 3					40	NS	1.64	NS													
448 Oliver Eaton	West Cheshire	29.80 N S							49	B 1								3.75							
449 Theo Shepherd	West Cheshire	25.50 A 2		Ш							1.85	A 3	5.52 A	2											
450 Thomas Renondeau	West Cheshire	31.00 N S									1.49							5.75 A 3							
451 Thomas Tweedle	West Cheshire	28.10 N S		$\square$					43				4.65 B	3											
452 Tam Joshua	West Cheshire	28.60 B 3							48		1.62	B 4													
453 Will Rawson	West Cheshire	30.30 N 5													36			4.25 8 3							
454 William Mallon	West Cheshire		60.70	B 2							1.49				36 B 3										
490 Healy Smyth	West Cheshire	27.40 N S							50	A 1					41 A 3										
598 Daniel Walker	West Cheshire	26.00 N S							39	NS	1.43	NS													
559 Ed Whittaker	WESPA		59,20	A 2					46	A 4								5.00 A 4							
560 Gabriel Blackie	WESPA	31.10 B 5		H					46	B 2	1.55	A 5													
561 Will Finlay	WESPA		61.20	В 3							1.49	B 5			28 B 4										
562 Tam Beecraft	WESPA	26.20 A 3											8.04 A	1	36 A 4										
332 Thomas Darbyshire	Warrington		58,50	B 1					45	B 5	1.72	B 2													
334 Spencer Astbury	Warrington		57.30	A 1							1.85	A 3						5.75 B 1							
337 Caleb Adelani	Warrington	25.40 A 1																5.75							
336 Arul Tripethi	Warrington	26.60 N S											5.10 A	4	47 A 1										
335 Oliver Platt-Higgins	Warrington								46	A 4								6,50 A 1							
333 Christian Marrall-Santana	Warrington	26.60 B 1											4.65 B	2	44 B 1										
309 Seth Silva	Liverpod	27.50 N S							50	A 1					41 B 2										
310 Ty Davis	Liverpod	27.70 B 2									2.02	A 1			43 A 2				1						
369 Ethan Brown	Liverpod	28.00 N S	60.00	A 5					42																
311 Leighton Patter	Liverpod	31.90 N S		111							1.50							3.25							
312 Jonathan Elliott	Liverpod	29.50 N S		111									5.12 A	3				4.75							
313 Kaydh Stephens	Liverpod	29,20 N S	62,40	B 5							1,71														
314 Haron Luya Ochaka	Liverpod			+++									4.26	H	36			6.25 A 2							
315 Adam Dahamni	Liverpod	28.60 N S		111					46	B 2		+		H				5.00 B 2							
316 Nicholas Egurrola	Liverpod	26.80 A 4		111							1.80	B 1	5.10 B	1											
600 Maxwel Walker	West Cheshire	28,60 N S		111									4,26	H											

	Sportshall County	League 2019/20					т	rack -	- Indi	vidual											Fie	eld	lumps	,										Fie	.d - T	Throws	;				
10 N	lovember 2019	Under 11 - Boys	2	Lap Race	414	p Race	T	ividua rack 3	Т	Individual Track 4	Indiv	riðual ck 5	le i	dividual Frack 6		Speed B		Standir Ju		Sta	nding T Jump	1 L	Vertica	Jump	High .		Jun		Chest P	Push	Sh	ot Put		aft Java <b>l</b> i		Throws		Thro		T	nraws G
No	Name	Club	т	mo Pos	Tim	e Po		e Pos	5	Time Pes	Time	Pes	Tir	ne Pe	5	Dounces	Pos	Dist	Pos			Pas	Height	Pes	Height	Pos	Perf	Pos	Dist	Pos	Dist	Pes	0	list Pr		Perf	Pos	Dist	Pos	P	ef Pe
362	William James	Southport Waterloo	28	.30 N S	59.3	0 A	3									47	A 3												5.00	A 4									$\square$		
363	Rufus Galvin	Southport Waterloo	23	.60 N S	62.0	0 В	4		٦Г											4	.66 /	\$ 5	33	A 5																	
364	Joe Cooper	Southport Waterloo	30	00 B 4	62,5	0 N	s		1 [							46	B 2	1,70	B 3																				$\square$		
365	Harry Williams	Southport Waterloo	27	.30 A 5	59.6	0 N			1 [						71			1.92	A 2	4	40 8	3 4																			

Sportshall County	League 2019/20			Track -	ndividua					Field -	Jumps					Field -	Throws		
10 November 2019	Under 11 - B	ys 2 Lap Race	4 Lap Race	Individual Track 3	Individual Track 4	Individual Track 5	Individual Track 6	Speed Bounce	Standing Long Jump	Standing Triple Jump	Vertical Jump	High Jump	Jumps 6	Chest Push	Shot Put	Soft Javelin	Throws 4	Throws 5	Throws 6
No Name	Club	Time Pos	Time Pos	Time Pos	Time Pos	Time Pos	Time Pes	Bounces Pos	Dist Pos	Dist Pox	Height Pos	Height Pos	Perf Pos	Dist Pos	Dist Pos	Dist Pes	Perf Pos	Dist Pos	Perf Pos

Sportshall County	League 2019/20			Track -	ndividua					Field -	Jumps					Field -	Throws		
10 November 2019	Under 11 - B	ys 2 Lap Race	4 Lap Race	Individual Track 3	Individual Track 4	Individual Track 5	Individual Track 6	Speed Bounce	Standing Long Jump	Standing Triple Jump	Vertical Jump	High Jump	Jumps 6	Chest Push	Shot Put	Soft Javelin	Throws 4	Throws 5	Throws 6
No Name	Club	Time Pos	Time Pos	Time Pos	Time Pos	Time Pos	Time Pes	Bounces Pos	Dist Pos	Dist Pox	Height Pos	Height Pos	Perf Pos	Dist Pos	Dist Pos	Dist Pes	Perf Pos	Dist Pos	Perf Pos

Sportshall County	League 2019/20			Track -	ndividua					Field -	Jumps					Field -	Throws		
10 November 2019	Under 11 - B	ys 2 Lap Race	4 Lap Race	Individual Track 3	Individual Track 4	Individual Track 5	Individual Track 6	Speed Bounce	Standing Long Jump	Standing Triple Jump	Vertical Jump	High Jump	Jumps 6	Chest Push	Shot Put	Soft Javelin	Throws 4	Throws 5	Throws 6
No Name	Club	Time Pos	Time Pos	Time Pos	Time Pos	Time Pos	Time Pes	Bounces Pos	Dist Pos	Dist Pox	Height Pos	Height Pos	Perf Pos	Dist Pos	Dist Pos	Dist Pes	Perf Pos	Dist Pos	Perf Pos

Sportshall County	League 2019/20			Track -	ndividua					Field -	Jumps					Field -	Throws		
10 November 2019	Under 11 - B	ys 2 Lap Race	4 Lap Race	Individual Track 3	Individual Track 4	Individual Track 5	Individual Track 6	Speed Bounce	Standing Long Jump	Standing Triple Jump	Vertical Jump	High Jump	Jumps 6	Chest Push	Shot Put	Soft Javelin	Throws 4	Throws 5	Throws 6
No Name	Club	Time Pos	Time Pos	Time Pos	Time Pos	Time Pos	Time Pes	Bounces Pos	Dist Pos	Dist Pox	Height Pos	Height Pos	Perf Pos	Dist Pos	Dist Pos	Dist Pes	Perf Pos	Dist Pos	Perf Pos

Sportshall County	League 2019/20			Track -	ndividua					Field -	Jumps					Field -	Throws		
10 November 2019	Under 11 - B	ys 2 Lap Race	4 Lap Race	Individual Track 3	Individual Track 4	Individual Track 5	Individual Track 6	Speed Bounce	Standing Long Jump	Standing Triple Jump	Vertical Jump	High Jump	Jumps 6	Chest Push	Shot Put	Soft Javelin	Throws 4	Throws 5	Throws 6
No Name	Club	Time Pos	Time Pos	Time Pos	Time Pos	Time Pos	Time Pes	Bounces Pos	Dist Pos	Dist Pox	Height Pos	Height Pos	Perf Pos	Dist Pos	Dist Pos	Dist Pes	Perf Pos	Dist Pos	Perf Pos

Sportshall County	League 2019/20			Track -	ndividua					Field -	Jumps					Field -	Throws		
10 November 2019	Under 11 - B	ys 2 Lap Race	4 Lap Race	Individual Track 3	Individual Track 4	Individual Track 5	Individual Track 6	Speed Bounce	Standing Long Jump	Standing Triple Jump	Vertical Jump	High Jump	Jumps 6	Chest Push	Shot Put	Soft Javelin	Throws 4	Throws 5	Throws 6
No Name	Club	Time Pos	Time Pos	Time Pos	Time Pos	Time Pos	Time Pes	Bounces Pos	Dist Pos	Dist Pox	Height Pos	Height Pos	Perf Pos	Dist Pos	Dist Pos	Dist Pes	Perf Pos	Dist Pos	Perf Pos

Aviva Sportshall County League 2011/2012 - The Big Sports Centre, Any Town - Under 15 - Boys

		2 Lap Race			
No	Name	Club	Time	Rank	Points
333	Christian Marrall-Santana	Warrington	26.6	B 1	8
316	Nicholas Egurrola	Liverpool	26.8	A 4	13
365	Harry Williams	Southport Waterloo	27.3	A 5	12
452	Tom Joshua	West Cheshire	28.6	B 3	6
560	Gabriel Blackie	WESPA	31.1	B 5	4
337	Caleb Adelani	Warrington	25.4	A 1	16
449	Theo Shepherd	West Cheshire	25.5	A 2	15
562	Tom Beecroft	WESPA	26.2	A 3	14
310	Ty Davis	Liverpoo	27.7	B 2	7
364	Joe Cooper	Southport Waterloo	30	B 4	5
	2	Lap Race - Non Scoring			
No	Name	Club	Time	NS	
598	Daniel Walker	West Cheshire	26	NS	
309	Seth Silva	Liverpool	27.5	NS	
446	Evan Miller	West Cheshire	27.5	NS	
369	Ethan Brown	Liverpool	28	NS	
445	Dylan Gledhill	West Cheshire	30	NS	
315	Adam Dahamni	Liverpoo	28.6	NS	
600	Maxwell Walker	West Cheshire	28.6	NS	
448	Oliver Eaton	West Cheshire	29.8	NS	
453	Will Rawson	West Cheshire	30.3	NS	
311	Leighton Potter	Liverpool	31,9	NS	
336	Arul Tripathi	Warrington	26,6	NS	
362	William James	Southport Waterloo	28.3	NS	
313	Kaydn Stephens	Liverpoo	29.2	NS	
450	Thomas Renondeau	West Cheshire	31	NS	
490	Healy Smyth	West Cheshire	27.4	NS	
363	Rufus Galvin	Southport Waterloo	27.6	NS	
451	Thomas Tweedle	West Cheshire	28,1	NS	
312	Jonathan Elliott	Liverpoo	29.5	NS	
_					

		4 Lap Race			
No	Name	Club	Time	Rank	Points
334		Warrington	57.3	A 1	16
454	William Malon	West Cheshire	60.7	B 2	7
561	Will Finlay	WESPA	61.2	B 3	6
363	Rufus Galvin	Southport Waterloo	62	B 4	5
313		Liverpool	62.4	B 5	4
332	Thomas Darbyshire	Warrington	58.5	B 1	8
559	Ed Whittaker	WESPA	59.2	A 2	15
362	William James	Southport Waterloo	59.3	A 3	13.5
447 369	Noah Woolgar Ethan Brown	West Cheshire Liverpool	59.3 60	A 3 A 5	13.5 12
309			80		12
		4 Lap Race - Non Scoring			
No	Name	Club	Time	NS	
65	Harry Williams	Southport Waterloo	59.6	NS	
364	Joe Cooper	Southport Waterloo	62.9	NS	
	000 000000	eouaport Hutorioo	01.0		
_					
_					
_				<u> </u>	
_				<u> </u>	
_					
				<u> </u>	
_					www

5 January 2012

## Aviva Sportshall County League 2011/2012 - The Big Sports Centre, Any Town - Under 13s - Boys

No	Name	Club	Bounces	Rank	Point
369	Ethan Brown	Liverpoo	42		
309	Seth Silva	Liverpoo	50	A 1	15.5
315	Adam Dahamni	Liverpoo	46	B 2	6
362	William James	Southport Water oo	47	A 3	14
364	Joe Cooper	Southport Water oo	46	B 2	6
335	Oliver Platt-Higgins	Warrington	46	A 4	12.5
332	Thomas Darbyshire	Warrington	45	B 5	4
452	Tom Joshua	West Cheshire	48		
448	Oliver Eaton	West Cheshire	49	B 1	8
	Thomas Tweedle	West Cheshire	43		
490	Healy Smyth	West Cheshire	50	A 1	15.5
559	Ed Whittaker	WESPA	46	A 4	12.5
560	Gabriel Blackie	WESPA	46	B 2	6
No	Sy Name	Deed Bounce - Non Scorin Club	g	NS	
			Bounces		
447	Noah Woolgar	West Cheshire	40	NS	
598	Daniel Walker	West Cheshire	39	NS	
				1	

No	Name	Club	Distance (m)	Rank	Poi
310	Ty Davis	Liverpoo	2.02	A 1	10
311	Leighton Potter	Liverpoo	1.50		
313	Kavdn Stephens	Liverpoo	1.71		
316	Nicholas Egurrola	Liverpoo	1.80	B 1	8
364	Joe Cooper	Southport Water oo	1.70	B 3	6
365	Harry Williams	Southport Water oo	1.92	A 2	1
332	Thomas Darbyshire	Warrington	1.72	B 2	7
334	Spencer Astbury	Warrington	1.85	A 3	13
449	Theo Shepherd	West Cheshire	1.85	A 3	13
454	William Mallon	West Cheshire	1.49		
452	Tom Joshua	West Cheshire	1.62	B 4	5
450	Thomas Renondeau	West Cheshire	1.49		
561	Will Finlay	WESPA	1.49	B 5	4
560	Gabrie Blackie	WESPA	1.55	A 5	1:
		nding Long Jump - Non S	Distance	NS	
No	Name	Club	(m)		
598	Danie Walker	West Cheshire	1.43	NS	
447	Noah Woolgar	West Cheshire	1.64	NS	
446	Evan Miller	West Cheshire	1.48	NS	
445	Dylan Gledhi	West Cheshire	1.27	NS	

No	Name	Club	Distance (m)	Rank	Point
312	Jonathan Elliott	Liverpoo	5.12	A 3	14
316	Nicholas Egurrola	Liverpoo	5.10	B 1	8
314	Haron Luya Ochaka	Liverpoo	4.26		
365	Harry Williams	Southport Waterloo	4.40	B 4	5
363	Rufus Galvin	Southport Waterloo	4.66	A 5	12
333	Christian Marra Santana	Warrington	4.88	B 2	7
336	Arul Tripathi	Warrington	5,10	A 4	13
451	Thomas Tweedle	West Cheshire	4.68	B 3	6
449	Theo Shepherd	West Cheshire	5.52	A 2	15
600	Maxwe Walker	West Cheshire	4.26		
562	Tom Beecroft	WESPA	6.04	A 1	16
	Stand	ling Triple Jump - Non So	oring		
No	Name	Club	Distance (m)	NS	
_					
-					
_					
_					
_					

12/1/2011

Aviva Sportshall County League 2011/2012 - The Big Sports Centre, Any Town - Under 13s - Boys

**Vertical Jump** Distance **Rank Points** No Name Club (cm) 314 Haron Luya Ochaka Liverpool 36 B 2 309 Seth Silva Liverpool 41 7 310 Ty Davis A 2 Liverpool 43 15 363 Rufus Galvin Southport Waterloo 33 Α5 12 333 Christian Marrall-Santana Warrington 44 Β1 8 47 16 336 Arul Tripathi Warrington A 1 454 William Mallon West Cheshire 36 B 3 6 490 Healy Smyth West Cheshire 41 Α3 14 453 Will Rawson West Cheshire 36 561 Will Finlay Β4 5 WESPA 28 562 Tom Beecroft WESPA 36 A 4 13 Vertical Jump - Non Scoring Distance Club No Name NS (cm)

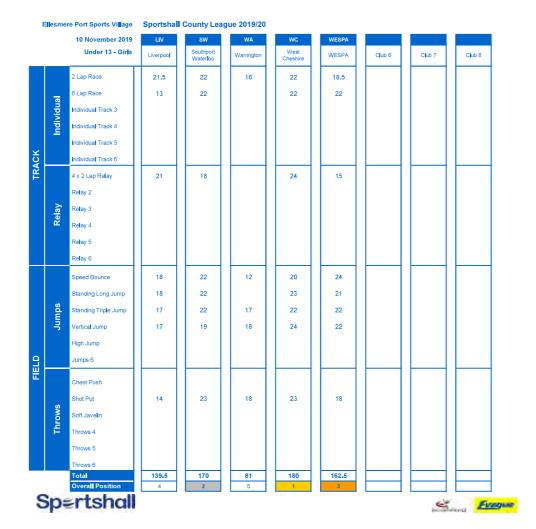
12/1/2011

Aviva Sportshall County League 2011/2012 - The Big Sports Centre, Any Town - Under 13s - Boys

12/1/2011

		Chest Push			
No	Name	Club	Dis (m)	Rank	Poir
314	Haron Luya Ochaka	Liverpool	6.25	A 2	15
312	Jonathan Elliott	Liverpool	4.75		
315	Adam Dahamni	Liverpool	5.00	B 2	7
311	Leighton Potter	Liverpool	3.25		
362	William James	Southport Waterloo	5.00	A 4	12.
335	Oliver Platt-Higgins	Warrington	6.50	A 1	16
334	Spencer Astbury	Warrington	5.75	B 1	8
337	Caleb Adelani	Warrington	5.75		
448	Oliver Eaton	West Cheshire	3.75		
450	Thomas Renondeau	West Cheshire	5.75	A 3	14
453	Will Rawson	West Cheshire	4.25	B 3	6
445	Dylan Gledhill	West Cheshire	4.25		
559	Ed Whittaker	WESPA	5.00	A 4	12.
		Chest Push - Non Scoring			
No	Name	Club	Dis (m)	NS	
446	Evan Miller	West Cheshire	4.75	NS	

		4 x 2 Re	2 Lap elay	Rel	ay 2	Rel	ay 3	Rel	ay 4	Rel	ay 5	Rela	ay 6
	Team	Time in secs	Rank / Points	Time in secs	Rank / Points	Time in secs	Rank / Points	Time in secs	Rank / Points	Time in secs	Rank / Points	Time in secs	Rank / Points
ΓIV	Liverpool	112.70	3 18										
SW	Southport Waterloo	114.40	5 12										
WA	Warrington	106.60	1 24										
wc	West Cheshire	109.40	2 21										
WESPA	WESPA	113.90	4 15										
	Club 6												
	Club 7												
	Club 8												



## Spertshol

	Sportshall Count	y League 2019/20				Trac	:k <b>- i</b> nc	lividua							F	ield -	Jumps	s					Field -	Throws				
10 No	ovember 2019	Under 13 - Girls	2 Lap Race	6 Lap	Race	Individ		Individual Track 4	Individual Track 5	Individual Track 6	Speed B	lounce	Standin Jur		Standing Jurr	Trip <b>e</b> e p	Vertica	d Jump	High Jump	Jumps 6	Chest Push	Shot Put	Soft Java <b>j</b> in	Throws 4		Throws 5		Throws 6
No	Name	Club	Time Pos	Time	Pes	Time	Pos	Time Pos	Time Pos	Time Pos	Bounces	Pos	Dist	Pos	Dist	Pas	Height	Pos	Height Pos	Perf Por	Dist Pos	Dist Pos	Dist Pos	Perf Po	15	Dist P		Perf P
473	Carys Manson	West Cheshire	26.10 N S										2.16	N S			44	NS										
474	Daisy Johnson	West Cheshire	27.30 N S								60	NS	1.56	N S														
475	Emily Owen	West Cheshire	25.00 A 2										2.11	B 1	6.07	B 1												
476	Flora Plass	West Cheshire	26.10 N S												5,38	NS						6.77 B 1						
477	Harriet Wheeler	West Cheshire	27.20 N S														41					6.58						
478	Hally Baswarth	West Cheshire	26.70 N S								74	A 3					43	NS										
479	sabel a Aura	West Cheshire	26.90 N S								55	NS	1.62	N S														
481	Kara Stoll	West Cheshire	27.80 N S										1.92	NS								5,80						
482	Lara Fields	West Cheshire		94,80							70				5.70													
483	Lottie Blake	West Cheshire		97.40							61	NS	1.57	N S														
484	Macy Brett	West Cheshire		85.10	A 2								2.15	A 2			48	B 1							71			
485	Madhuvanti Guruprasad	West Cheshire									53	NS			5,02	NS												
486	Rose Duggan	West Cheshire	28.20 N S									H	1.64	N S								7.06 A 2			- F		- 1	
487	Sophie Hasjam	West Cheshire	26.00 N S										2.02		5.74													
488	Teresa Arvidsson	West Cheshire	25.70 B 2										2.03				51	A 1							71			
489	Olivia Stockton	West Cheshire		93,80							66	NS	1.78	N S														
492	Dakota Fleming	West Cheshire	29.50 N S								24	NS	1.24	N S											- F		- 1	
577	Sophie Fjudger	WESPA		84.50	A 1						86	A 1			6.14	A 1												
578	Namh Wallett	WESPA	26.30 B 3	_													41	A 2				5.02 A 5					- 1	
579	Charley Topping	WESPA	26.30 N S	-							78	B 1										4.90 B 3						
580	Bela Khaniay	WESPA	26.30 N S	-										+++	5.26	NS	40	B 2										
581	Amalie Rodrigues	WESPA		92.10	В 3								1.59	B 2	5.50	NS												
582	Charlotte Howe	WESPA	26.00 A 4										2.04	A 3	5.61	B 3												
326	Tani Omatosho	Warrington	29.50 B 5	-										+++	3.70		30	8.5				6,16 A 4						
327	Daisy Collinge	Warrington	27.30 A 5	-							64	AS		+++	4,96	B 4	37	A 3										
	Ruby Hill	Warrington													5.22	A 5						4.57 B 4			٦ŀ			
304	Sadie Madigan	Liverpod	26.30 B 3								67	A 4		+++	5,54	A 4									ㅋㅏ			
305	Grace Hendrick	Liverpod		90.60	A 4						63	B 4		+++		÷.	34	A 5							٦ŀ		٦ŀ	
	Ebiosereme Ekhuemelo	Liverpod	24.40 A 1									H.	1.86	A 4			<u> </u>	+ 1				6.50 A 3			-1 F			
<u> </u>	Miriam Wijson	Liverpod		-							-			B 4	4,47	B 5	32	B 4									- 1	

Under 13 - Girls Glob ans West Cheshire West Cheshire West Cheshire West Cheshire	ub est Cheshire est Cheshire		Pos	E Lap Race Time Per 11.90 B	Time	ividual ack 3 e Pos	Individual Track 4 Time Pes	Individual Track 5	Individual Track 6	Speed D		Standing	Leng	Standing T	viella				1	-		1		
ans West Chestire West Chestire West Chestire West Chestire	est Cheshire est Cheshire	25.10	9			e Pos						Jum	¢ .	Jump		Vertical Jump	High Jump	Jumps 6	Chest Push	Shot Put	Soft Javein	Throws 4	Throws 5	Throws 6
West Cheshire West Cheshire West Cheshire	est Cheshire			1.90 B				Time Pos	Time Pes	Bounces	Pos	Dist	Pos	Dist	Pas	Height Pos	Height Pos	Perf Pos	Dist Pos	Dist Pos	Dist Pos	Perf Pos	Dist Pos	Perf Pas
West Cheshire West Cheshire					4 I I					66	NS	1.98	NS											
West Cheshire	est Cheshire		NS							73	B 3				13									
		32.00	NS							56	NS	1.40	NS											
	est Cheshire	26,30	NS							61	NS				4 8									
West Cheshire	est Cheshire	27,30	NS							56	NS	1.64	NS											
West Cheshire	est Cheshire	28.70	NS							60	NS	1.58	NS											
Southport Waterloo	suthport Waterloo	26.20	NS							82	A 2			6.12 A	1 2									
Southport Waterloo	suthport Waterloo		8	18,40 A	3					75	B 2	1,77	B 3											
Southport Waterloo	suthport Waterloo	27,60	NS		1					66				4.66						5.46				
Southpart Waterloo	suthport Waterloo	27.80	NS											5.06		35 B 3				5.76				
Southport Waterloo	wthport Waterloo	25.50	B 1									2.36	A 1							8.62 A 1				
Southpart Waterlog	outhport Waterloo		9									1.65				31								
	outhport Waterloo	25.20	A 3											5.98 E	3 2					6.33 B 2				
Southpart Waterloo		27.60	NS							60		1.70				35 A 4								
_	Si Si	Southport Waterloo	Southport Waterloo 25.50 Southport Waterloo 25.20 Southport Waterloo 25.20	Southpart Waterloo         25.50         B         1           Southpart Waterloo         25.20         A         3	Southport Waterloo         25.50         B         1         90.50         B           Southport Waterloo         25.20         A         3         9         B	Southport Waterloo         25.50         B         1         90.50         B         1           Southport Waterloo         25.20         A         3         1         1	Southport Watertoo         25.50         B         1	Southpart Waterloo         25.50         B 1	Southport Waterloo         25.50         B         1	Sathport Warkso         25.01         6         1         1         1           Southport Warkso         25.01         6         1         1         1         1	Sathport Wardso         25.0         8,1 <th>Solutionar Viewdoo         25.00         0.1         1<th>Bolhpott Warkov         25.0         8.1         2.5         8.1         2.30         2.30         1.5         2.30         1.6         2.30         1.6</th><th>Bothport Warkstom         25.09         B / 1         Image: Control of the state of</th><th>Bombart Wardson         25.0         B 1         Image: Control of the state of the s</th><th>Bothport Wateho         25.09         B   1        </th><th>Somport Wardsom         25.0         B-1         Image: Control of the state of the s</th><th>Somport Warksov         25.0         0.1         I</th><th>Softwart Weterso         25.50         0.1         I</th><th>Softwart Wetholo         25.50         B/L         B/L</th><th>Softwart Wethole         25.50         0.11         I</th><th>Solver Welso         25.0         0.1  &lt;</th><th>Bothy Weldom         25.0         0.1         I</th><th>3004pd7W4460       250       01       -</th></th>	Solutionar Viewdoo         25.00         0.1         1 <th>Bolhpott Warkov         25.0         8.1         2.5         8.1         2.30         2.30         1.5         2.30         1.6         2.30         1.6</th> <th>Bothport Warkstom         25.09         B / 1         Image: Control of the state of</th> <th>Bombart Wardson         25.0         B 1         Image: Control of the state of the s</th> <th>Bothport Wateho         25.09         B   1        </th> <th>Somport Wardsom         25.0         B-1         Image: Control of the state of the s</th> <th>Somport Warksov         25.0         0.1         I</th> <th>Softwart Weterso         25.50         0.1         I</th> <th>Softwart Wetholo         25.50         B/L         B/L</th> <th>Softwart Wethole         25.50         0.11         I</th> <th>Solver Welso         25.0         0.1  &lt;</th> <th>Bothy Weldom         25.0         0.1         I</th> <th>3004pd7W4460       250       01       -</th>	Bolhpott Warkov         25.0         8.1         2.5         8.1         2.30         2.30         1.5         2.30         1.6         2.30         1.6	Bothport Warkstom         25.09         B / 1         Image: Control of the state of	Bombart Wardson         25.0         B 1         Image: Control of the state of the s	Bothport Wateho         25.09         B   1	Somport Wardsom         25.0         B-1         Image: Control of the state of the s	Somport Warksov         25.0         0.1         I	Softwart Weterso         25.50         0.1         I	Softwart Wetholo         25.50         B/L         B/L	Softwart Wethole         25.50         0.11         I	Solver Welso         25.0         0.1  <	Bothy Weldom         25.0         0.1         I	3004pd7W4460       250       01       -

Sportshall County League	2019/20			Track - I	ndividua					Field -	Jumps					Field -	Throws		
10 November 2019	Under 13 - Girls	2 Lap Roce	6 Lap Race	Track 3	Individual Track 4	Individual Track 5	ndividua Track 6	Speed Bounce	Standing Long Jump	Standing Tripes Jump	Vertical Jump	High Jump	Jumps 6	Chest Push	Shot Put	Soft Javelin	Throws 4	Throws 5	Throws 6
No Name Club		Time Pos	Time Pos	Time Pos	Time Pes	Time Pes	Time Pes	Bourses Pos	Dist Pos	Dist Pox	Height Pos	Height Pox	Perf Pos	Dist Pos	Dist Pos	Dist Pes	Perf Pos	Dist Pos	Perf Pos

Sportshall County League	2019/20			Track - I	ndividua					Field -	Jumps					Field -	Throws		
10 November 2019	Under 13 - Girls	2 Lap Roce	6 Lap Race	Track 3	Individual Track 4	Individual Track 5	ndividua Track 6	Speed Bounce	Standing Long Jump	Standing Tripes Jump	Vertical Jump	High Jump	Jumps 6	Chest Push	Shot Put	Soft Javelin	Throws 4	Throws 5	Throws 6
No Name Club		Time Pos	Time Pos	Time Pos	Time Pes	Time Pes	Time Pes	Bourses Pos	Dist Pos	Dist Pox	Height Pos	Height Pox	Perf Pos	Dist Pos	Dist Pos	Dist Pes	Perf Pos	Dist Pos	Perf Pos

Sportshall County League	2019/20			Track - I	ndividua					Field -	Jumps					Field -	Throws		
10 November 2019	Under 13 - Girls	2 Lap Roce	6 Lap Race	Track 3	Individual Track 4	Individual Track 5	ndividua Track 6	Speed Bounce	Standing Long Jump	Standing Tripes Jump	Vertical Jump	High Jump	Jumps 6	Chest Push	Shot Put	Soft Javelin	Throws 4	Throws 5	Throws 6
No Name Club		Time Pos	Time Pos	Time Pos	Time Pes	Time Pes	Time Pes	Bourses Pos	Dist Pos	Dist Pox	Height Pos	Height Pox	Perf Pos	Dist Pos	Dist Pos	Dist Pes	Perf Pos	Dist Pos	Perf Pos

Sportshall County League	2019/20			Track - I	ndividua					Field -	Jumps					Field -	Throws		
10 November 2019	Under 13 - Girls	2 Lap Roce	6 Lap Race	Track 3	Individual Track 4	Individual Track 5	ndividua Track 6	Speed Bounce	Standing Long Jump	Standing Tripes Jump	Vertical Jump	High Jump	Jumps 6	Chest Push	Shot Put	Soft Javelin	Throws 4	Throws 5	Throws 6
No Name Club		Time Pos	Time Pos	Time Pos	Time Pes	Time Pes	Time Pes	Bourses Pos	Dist Pos	Dist Pox	Height Pos	Height Pox	Perf Pos	Dist Pos	Dist Pos	Dist Pes	Perf Pos	Dist Pos	Perf Pos

Sportshall County League 2019/20		Track – Individual						Field – Jumps						Field - Throws					
10 November 2019	Under 13 - Girls	2 Lap Race	6 Lap Race	Individual Track 3	Individual Track 4	Individual Track 5	Individual Track 6	Speed Bounce	Standing Long Jump	Standing Tripee Jump	Vertical Jump	High Jump	Jumps 6	Chest Push	Shot Put	Soft Javalin	Throws 4	Throws 5	Throws 6
No Name Club		Time Pos	Time Pos	Time Pos	Time Pos	Time Pes	Time Pes	Bourses Pos	Dist Pos	Dist Pox	Height Pos	Height Pox	Perf Pos	Dist Pos	Dist Pos	Dist Pes	Perf Pos	Dist Pos	Perf Pos

Sportshall County League	2019/20			Track - I	ndividua					Field -	Jumps					Field -	Throws		
10 November 2019	Under 13 - Girls	2 Lap Roce	6 Lap Race	Track 3	Individual Track 4	Individual Track 5	ndividua Track 6	Speed Bounce	Standing Long Jump	Standing Tripes Jump	Vertical Jump	High Jump	Jumps 6	Chest Push	Shot Put	Soft Javelin	Throws 4	Throws 5	Throws 6
No Name Club		Time Pos	Time Pos	Time Pos	Time Pes	Time Pes	Time Pes	Bourses Pos	Dist Pos	Dist Pox	Height Pos	Height Pox	Perf Pos	Dist Pos	Dist Pos	Dist Pes	Perf Pos	Dist Pos	Perf Pos

Aviva Sportshall County League 2011/2012 - The Big Sports Centre, Any Town - Under 15 - Boys

475 E 354 L 582 C 304 S 327 D 306 E 356 H	lame Emily Owen Lauren Byrne Sharlotte Howe Sadie Madigan Daisy Collinge	Club West Cheshire Southport Waterloo	Time 25		Points
354         L           582         C           304         S           327         D           306         E           356         H	auren Byrne Charlotte Howe Sadie Madigan	Southport Waterloo	25		
354         L           582         C           304         S           327         D           306         E           356         H	auren Byrne Charlotte Howe Sadie Madigan			A 2	15
304 S 327 D 306 E 356 H	Sadie Madigan		25.5	B 1	8
327 D 306 E 356 H		WESPA	26	A 4	13
306 E 356 H	Deieu Cellinge	Liverpoo	26.3	B 3	5.5
356 H	alsy coninge	Warrington	27.3	A 5	12
	biosereme Ekhuemelo	Liverpoo	24.4	A 1	16
488 T	lannah Murray	Southport Waterloo	25.2	A 3	14
	eresa Arvidsson	West Cheshire	25.7	B 2	7
	liamh Walklett	WESPA	26.3	B 3	5.5
326 T	oni Omotosho	Warrington	29.5	B 5	4
	2 L	ap Race - Non Scoring			
No N	lame	Club	Time	NS	
476 F	lora Plass	West Cheshire	26.1	NS	
	Charley Topping	WESPA	26.3	NS	
	latasha Murphy	Southport Waterloo	27.6	NS	
	Senevieve Walker	West Cheshire	28.7	NS	
	Aacey Lockerbie	West Cheshire	32	NS	
	essica Brown	West Cheshire	25.1	NS	
	Carys Manson	West Cheshire	26.1	NS	
	Be <b>ll</b> a Khanijay	WESPA	26.3	NS	
	Scarlett Whitter	West Cheshire	27.3	NS	
	Sophie Haslam	West Cheshire	26	NS	
	larriet Wheeler	West Cheshire	27.2	NS	
	ottie Hughes	Southport Water oo	27.6	NS	
	Dakota Fleming	West Cheshire	29.5	NS	
	Apphia Keenan	Southport Water oo	26.2	NS	
	lolly Bosworth	West Cheshire	26.7	NS	
	sabella Aura	West Cheshire	26.9	NS	
	Daisy Johnson	West Cheshire	27.3	NS	
	/ia Jones	West Cheshire	26.3	NS	
	lolly Hudson	Southport Waterloo	27.8	NS	
	Kara Stol	West Cheshire	27.8	NS	
486 R	Rose Duggan	West Cheshire	28.2	NS	

		6 Lap Race			
No	Name	Club	Time	Rank	Points
7	Sophie Fludger	WESPA	84,5	A 1	16
4	Macy Brett	West Cheshire	85.1	A 2	15
51	Emily Dean	Southport Waterloo	88.4	A 3	14
)5	Grace Hendrick	Liverpoo	90.6	A 4	13
32		West Cheshire	94.8		
55		Southport Waterloo	90.5	B 1	8
94		West Cheshire	91.9	B 2	7
81	Amalie Rodrigues	WESPA	92.1	B 3	6
189		West Cheshire	93.8		
83	Lottie Blake	West Cheshire	97.4		
_					
-					
		Las Dava New Carrier			
		Lap Race - Non Scoring			
lo	Name	Club	Time	NS	
	-				
_					1
_					1
_					
-					1
_					1
_					1
_					
-					
-					
-					
-					1
					1
-					1
_					1
_					
				1	1
_					
					ww

5 January 2012

## Aviva Sportshall County League 2011/2012 - The Big Sports Centre, Any Town - Under 13s - Boys

 Speed Bounce
 Rank
 Points

 No
 Name
 Club
 Bouncer
 A 4
 13

 Sol
 Grace Hernfick
 Liverpool
 77
 B 4
 13

 Sol
 Grace Hernfick
 Liverpool
 77
 B 4
 13

 Sol
 Grace Hernfick
 Liverpool
 77
 B 4
 13

 Sol
 Jatasha Murchy
 Southport Waterbo
 70
 B 2
 7

 Sol
 Jobitshin Kurchy
 Southport Waterbo
 60
 A 2
 15

 Sol
 Lottle Hughes
 Southport Waterbo
 60
 A
 2
 15

 Sol
 Delays Collinge
 Waterbo
 60
 A
 3
 14

 AP
 Markins
 West Cheshire
 70
 B 3
 6
 A
 1
 6

 Sort Collinge
 West Cheshire
 71
 B 3
 6
 A
 1
 6

 Sort Collinge
 West Cheshire
 71
 B 3
 6
 A
 1
 6
 A

No	Name	Club	Distance (m)	Rank	Po
307	Miriam Wilson	Liverpoo	1.37	B 4	
306	Ebiosereme Ekhuemelo	Liverpoo	1.86	A 4	
354	Lauren Byrne	Southport Waterloo	2.36	A 1	
357	Natasha Murphy	Southport Waterloo	1.70		
355	Lucy Mitchell	Southport Waterloo	1.65		
351	Emily Dean	Southport Waterloo	1.77	B 3	
487	Sophie Haslam	West Cheshire	2.02		
484	Macy Brett	West Cheshire	2.15	A 2	
488	Teresa Arvidsson	West Cheshire	2.03		
475	Emily Owen	West Cheshire	2.11	B 1	
582	Charlotte Howe	WESPA	2.04	A 3	
581	Amalie Rodrigues	WESPA	1.89	B 2	-
_					
					-
					-
					-
					-
	Star	nding Long Jump - Non Sc	oring		
No	Name	Club	Distance	NS	
499	Scarlett Whitter	West Cheshire	(m)	NS	
499	Lottie Blake	West Cheshire	1.64	NS	
483	Macey Lockerbie	West Cheshire	1.5/	NS	
490	Carvs Manson	West Cheshire	2,16	NS	
494	Florence Page Evans	West Cheshire	1.98	NS	
479	sabella Aura	West Cheshire	1.62	NS	
489	Oivia Stockton	West Cheshire	1.02	NS	
492	Dakota Fleming	West Cheshire	1.70	NS	
599	Genevieve Waker	West Cheshire	1.58	NS	
474	Daisy Johnson	West Cheshire	1.86	NS	1
486	Rose Duggan	West Cheshire	1.60	NS	
481	Kara Sto	West Cheshire	1.92	NS	
-					
	-				

Name	Club	Distance	Rank	Points
Sadie Madigan	Liverpoo		A 4	13
Miriam Wilson		4.47	B 5	4
		5.06		
			B 2	7
Apphia Keenan	Southport Water oo	6.12	A 2	15
	Warrington	4.96	B 4	5
Ruby Hi	Warrington	5.22	A 5	12
Toni Omotosho	Warrington	3.70		
Jessica Brown	West Cheshire	6.07	A 3	14
Emily Owen	West Cheshire	6.07	B 1	8
Sophie Haslam	West Cheshire	5.74		
Lara Fields	West Cheshire	5.70		
Charlotte Howe	WESPA	5.61	B 3	6
				16
Store	ling Triple Jump Man C			
	ling Triple Jump - Non Se	Distance	NS	
Name	Club	Distance (m)	NS	
Name Mia Jones	Club West Cheshire	Distance (m) 5.13	NS	
Name Mia Jones Madhuvanti Guruprasad	Club West Cheshire West Cheshire	Distance (m) 5.13 5.02	N S N S	
Name Mia Jones Madhuvanti Guruprasad Flora Plass	Club West Cheshire West Cheshire West Cheshire	Distance (m) 5.13 5.02 5.38	N S N S N S	
Name Mia Jones Madhuvanti Guruprasad	Club West Cheshire West Cheshire	Distance (m) 5.13 5.02	N S N S	
	Sadie Madigan Miriam Wilson Holly Hudson Hannah Murray Lottie Hughes Apphia Keenan Datsy Collinge Ruby Hill Tomi Omotosho Jessica Brown Emly Owen Sophie Haslam	Sadie Madigan Liverpool Mein Wilkon Liverpool Hein Wilkon Southport Waterboo Heinnah Murray Southport Waterboo Lettle Hughes Southport Waterboo Datay Collinge Warrington Datay Collinge Warrington Datay Collinge Warrington Toni Omotosho Warrington Toni Omotosho Warrington Jassica Brown West Cheshire Emily Oven West Cheshire Emily Oven West Cheshire Lara Fields West Cheshire Lara Fields West Cheshire	Name         Linb         (m)           Sade Madigan         Liverpool         5.54           Miram Wilson         Liverpool         5.54           Miram Wilson         Southport Waterboo         5.68           Hannah Murray         Southport Waterboo         5.68           Libb Hughes         Southport Waterboo         4.69           Japhis Koenan         Southport Waterboo         4.68           Dairy Collinge         Warrington         4.56           Roly Gronosho         Warrington         4.59           Jassica Brown         West Cheshire         6.07           Ensitica Brown         West Cheshire         6.07           Lara Fields         West Cheshire         6.74           Lara Fields         West Cheshire         5.74	Name         Outpot         (m)         (m)           Scale Madigan         Liverpool         5.94         A           Mriam Wilson         Liverpool         5.94         A           Mriam Wilson         Liverpool         4.47         B           Honnah Murray         Southport Waterfoo         6.96         B           Liber Hughes         Southport Waterfoo         6.88         B         Z           Dasy Collinger         Warington         6.52         B         A           Dasy Collinger         Warington         6.56         B         A           Subtroof Waterfoo         6.12         B         A         B         A           Dasy Collinger         Warington         6.56         B         A         A           Roby Ownboho         Warington         6.57         A         3         B         A           Southport Vaterfoo         6.07         A         3         B         A         A           Southport Warington         6.57         A         3         A         A         A           South House         West Cheshire         6.07         B         A         A           Lare Fields         W

12/1/2011

Aviva Sportshall County League 2011/2012 - The Big Sports Centre, Any Town - Under 13s - Boys

**Vertical Jump** Distance No Name Club **Rank Points** (cm) Grace Hendrick 34 305 Liverpool Α5 12 Miriam Wilson 32 Β4 307 Liverpool 5 357 Natasha Murphy Southport Waterloo 35 A 4 13 355 Lucy Mitchell Southport Waterloo 31 353 Holly Hudson Southport Waterloo 35 Β3 6 Β5 326 Toni Omotosho Warrington 30 4 Warrington 327 Daisy Collinge 37 A 3 14 484 Macy Brett West Cheshire 48 B 1 8 Teresa Arvidsson 51 A 1 16 488 West Cheshire West Cheshire 477 Harriet Wheeler 41 578 Niamh Walklett WESPA 41 A 2 15 580 Bella Khanijay WESPA 40 B 2 7 Vertical Jump - Non Scoring Distance Name Club NS No (cm) 478 Holly Bosworth West Cheshire ΝS 43 473 Carys Manson West Cheshire 44 ΝS

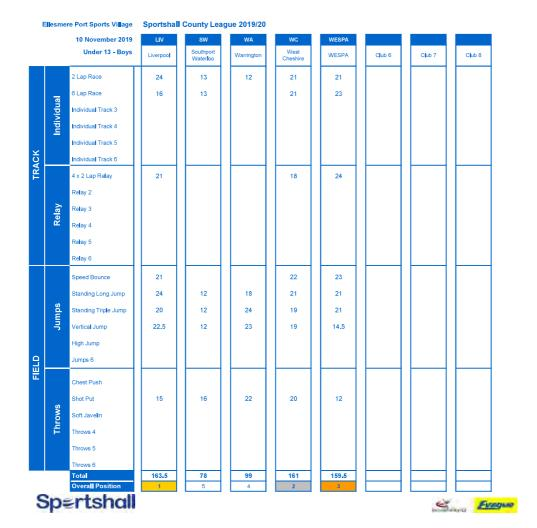
12/1/2011

Aviva Sportshall County League 2011/2012 - The Big Sports Centre, Any Town - Under 13s - Boys

12/1/2011

		Shot Put			
No	Name	Club	Dis (m)	Rank	Points
306	Ebiosereme Ekhuemelo	Liverpool	6.50	A 3	14
353	Holly Hudson	Southport Waterloo	5.76		
352	Lottie Hughes	Southport Waterloo	5.46		
354	Lauren Byrne	Southport Waterloo	8.62	A 1	16
356	Hannah Murray	Southport Waterloo	6.33	B 2	7
325	Ruby Hill	Warrington	4.57	B 4	5
326	Toni Omotosho	Warrington	6.16	A 4	13
476	Flora Plass	West Cheshire	6.77	B 1	8
486	Rose Duggan	West Cheshire	7.06	A 2	15
477	Harriet Wheeler	West Cheshire	6.58		
481	Kara Stoll	West Cheshire	5.80		
578	Niamh Walklett	WESPA	5.02	A 5	12
579	Charley Topping	WESPA	4.90	B 3	6
		Shot Put - Non Scoring			
No	Name	Club	Dis (m)	NS	

		4 x 2 Re	2 Lap elay	Re	ay 2	Rel	ay 3	Rel	ay 4	Rel	ay 5	Rela	ay 6
	Team	Time in secs	Rank / Points	Time in secs	Rank / Points	Time in secs	Rank / Points	Time in secs	Rank / Points	Time in secs	Rank / Points	Time in secs	Rank / Points
ΓIV	Liverpool	104.90	2 21										
SW	Southport Waterloo	105.50	3 18										
WA	Warrington												
wc	West Cheshire	102.20	1 24										
WESPA	WESPA	107.00	4										
	Club 6												
	Club 7												
	Club 8												



## Sportshall

Sportshall Cour	ty League 2019/20					Track -	ndividua							Field	d - Ju	mps					Field -	Throws			
10 November 2019	Under 13 - Boys	2 Lap	Race	6 Lap	Race	Individual Track 3	Individual Track 4	Individual Track 5	Individual Track 6		Bounce	Standin		Standing Trip Jump	111	vertical Jump	High Jump	Jumps 6	Chest Push	Shot Put	Soft Javelin	Throws 4	Throws 5		irows 6
No Name	Club	Timo	Pos	Time		Time Pos	Time Pes	Time Pes	Time Pos	Bourn	s Pos		Pos	Dist Po		Height Pos	Height Pos	Perf Pos	Dist Pos	Dist Pes	Dist Pes	Perf Pos	Dist Po	s Perf	rf Pos
583 Alte Forsyth-Wisbey	WESPA			88.30	B 1							2.08	A 2	6.45 A	3										
584 James Pickering	WESPA	24.60	A 2							82	A 1					54 A 2									
585 Noel Ford	WESPA			88,10	A 2					1				5.54 B	2					5.44 A 5					
586 Thomas Gildhrist	WESPA	25.80	B 3							63	B 2	1,80	B 3												
324 Edward Chaplin	Warrington	26.50	A 5		H							1.86	A 4			40 B 2				6.26					
321 Corey Beechall	Warrington				H									7.20 A	1	55 A 1				7.23 A 3					
323 Zak Chamun	Warrington											1.72	B 4	5.60 B	1					6.85 B 1					
317 Alec Williamson	Liverpod	25.40	B 1		H							2.00	B 1			46 B 1									
318 Daniel Elliot	Liverpod				H							2.24	A 1	6.80 A	2	54 A 2									
319 Ethan potter	Liverpod	28.90			H					55	B 3	1.62													
320 Sammy Brooks	Liverpod	24.20	A 1	84,40	A 1					80	A 2														
370 Harvey Chiltern	Liverpod				H									4.82 B	4					7.64 A 2					
590 Alexander O'Hare	West Cheshire	25,40	A 3		H							2.00	A 3			45 A 4									
591 Luke Haslam	West Cheshire				H							1.62								7.00 A 4					+++
592 Matthew Jones	West Cheshire	25,70	B 2							72	A 3			6.00 A	4										
593 Oliver Malon	West Cheshire			99,40	B 2					64	B 1			5.06 B	3										
594 Thomas Wilson	West Cheshire	-		90,60	A 3							1.82	B 2			37 B 3									
595 James Haslam	West Cheshire									55						27				6.47 B 2					+++
366 Adam Byrne	Southport Waterloo	26.20	A 4	-	H					1 -				5.83 A						8.60 A 1					+++
367 Reuben Donnelly	Southport Waterloo		+++	93,40	A 4							1.50	A 5		+	29 A 5									

		2 Lap Race				
No	Name	Club	Time		Rank	Points
584	James Pickering	WESPA	24.6		A 2	15
317	Alec Williamson	Liverpool	25.4		B 1	8
590	Alexander O'Hare	West Cheshire	25.4		A 3	14
366	Adam Byrne	Southport Waterloo	26.2		A 4	13
324	Edward Chaplin	Warrington	26.5		A 5	12
320	Sammy Brooks	Liverpool	24.2		A 1	16
592	Matthew Jones	West Cheshire	25.7		B 2	7
586	Thomas Gilchrist	WESPA	25.8	. Г	В3	6
319	Ethan potter	Liverpool	28.9	. Г		
				L		
				_ L		
				-		
				-		
				-		
<u> </u>				F		
	2 La	p Race - Non Scoring				
No	Name	Club	Time		NS	
				L		
				L		
				_  -		
				L		

		6 Lap Race			
No	Name	Club	Time	Rank	Point
583	Alfie Forsyth-Wisbey	WESPA	88.3	B 1	8
594	Thomas Wilson	West Cheshire	90.6	A 3	14
367	Reuben Donnelly	Southport Waterloo	93.4	A 4	13
320	Sammy Brooks	Liverpool	84.4	A 1	16
585	Noel Ford	WESPA	88.1	A 2	15
593	Oliver Mallon	West Cheshire	99.4	B 2	7
	6	Lap Race - Non Scoring			
No	Name	Club	Time	NS	

		Speed Bounce			
No	Name	Club	Bounces	Rank	Point
319	Ethan potter	Liverpoo	55	В 3	6
320	Sammy Brooks	Liverpoo	80	A 2	15
592	Matthew Jones	West Cheshire	72	A 3	14
595	James Haslam	West Cheshire	55		
593	Oliver Malion	West Cheshire	64	B 1	8
586	Thomas Gichrist	WESPA	63	B 2	7
584	James Pickering	WESPA	82	A 1	16
		Speed Bounce - Non Scori	ng		
No	Name	Club	Bounces	NS	

No	Name	Club	Distance (m)	Rank	Point
318	Daniel Elliot	Liverpoo	2.24	A 1	16
319	Ethan potter	Liverpoo	1.62		
317	Alec Williamson	Liverpool	2.00	B 1	8
367	Reuben Donne	Southport Waterloo	1.50	A 5	12
323	Zak Chamun	Warrington	1.72	B 4	5
324	Edward Chaplin	Warrington	1.86	A 4	13
590	Alexander O'Hare	West Cheshire	2.00	A 3	14
591	Luke Haslam	West Cheshire	1.62		
594	Thomas Wilson	West Cheshire	1.82	B 2	7
586	Thomas Gilchrist	WESPA	1.80	B 3	6
583	Afie Forsyth-Wisbey	WESPA	2.08	A 2	15
	Star	nding Long Jump - Non So			
No	Name	Club	Distance (m)	NS	

No	Name	Club	Distance (m)	Rank	Point
318	Daniel Elliot	Liverpoo	6.80	A 2	15
370	Harvey Chitern	Liverpoo	4.82	B 4	5
366	Adam Byrne	Southport Waterloo	5.83	A 5	12
323	Zak Chamun	Warrington	5.60	B 1	8
321	Corey Beecha	Warrington	7.20	A 1	16
592	Matthew Jones	West Cheshire	6.00	A 4	13
593	Oliver Mallon	West Cheshire	5.06	B 3	6
583	Alfie Forsyth Wisbey	WESPA	6.45	A 3	14
585	Noe Ford	WESPA	5.54	B 2	7
	Stan	iding Triple Jump – Non So		_	
No	Name	Club	Distance (m)	NS	

		Vertical Jump			
No	Name	Club	Distance (cm)	Rank	Points
318	Daniel Elliot	Liverpool	54	A 2	14.5
317	Alec Williamson	Liverpool	46	B 1	8
367	Reuben Donnelly	Southport Waterloo	29	A 5	12
324	Edward Chaplin	Warrington	40	B 2	7
321	Corey Beechall	Warrington	55	A 1	16
594	Thomas Wilson	West Cheshire	37	B 3	6
595	James Haslam	West Cheshire	27		
590	Alexander O'Hare	West Cheshire	45	A 4	13
584	James Pickering	WESPA	54	A 2	14.5
	Vert	ical Jump - Non Scoring		•	
No	Name	Club	Distance (cm)	NS	

		Shot Put			
No	Name	Club	Dis (m)	Rank	Points
370	Harvey Chiltern	Liverpool	7.64	A 2	15
366	Adam Byrne	Southport Waterloo	8.60	A 1	16
323	Zak Chamun	Warrington	6.85	B 1	8
324	Edward Chaplin	Warrington	6.26		
321	Corey Beechall	Warrington	7.23	A 3	14
591	Luke Haslam	West Cheshire	7.00	A 4	13
595	James Haslam	West Cheshire	6.47	B 2	7
585	Noel Ford	WESPA	5.44	A 5	12
		Shot Put - Non Scoring		·	
No	Name	Club	Dis (m)	NS	
					]
					]

	4 x 2 Lap Relay		2 Lap elay	Re	ay 2		ay 3		ay 4	Re	ay 5	Rel	ay 6
	Team	Time in secs	Rank / Points	Time in secs	Rank / Points								
LIV	Liverpool	106.20	2 21										
MS	Southport Waterloo												
WA	Warrington												
MC	West Cheshire	107.70	3 18										
WESPA	WESPA	102.30	1 24										
	Club 6												
	Club 7												
	Club 8												

Age Group	Under 15 Girls	PLEASE CHECK THE RED TRIANGLES AT THE TOP OF EACH COLUMN BEFORE INPUTTING DATA										
Number	Name	Club	Venue	2 Lap	Points	4 Lap	Points	St. Long Jump	Points	Speed Bounce	Points	Total
	Lucy Entwistle	Warrington	W									#VALUE!
338	Olivia Charmun	Warrington	W									#VALUE!
308	Reece Morrow	Liverpool	W	25.0	41	53.2	41	2.02	34	70.00	35	110
358	Millie Ireland	Southport Waterloo	W	28.2	19	61.8	14	1.64	22	69.00	34	75
359	Amber Hughes	Southport Waterloo	W	24.7	44	52.7	43	2.27	43	80.00	45	132
360	Libby Simpson	Southport Waterloo	W	26.1	29	56.9	26	1.88	30	60.00	26	85
361	Maisie Bird	Southport Waterloo	W	29.3	13	65.9	8	1.70	24	69.00	34	71

Age Group Under 15 Boys

## PLEASE CHECK THE RED TRIANGLES AT THE TOP OF EACH COLUMN BEFORE INPUTTING DATA

Number	Name	Club	Venue	2 Lap	Points	4 Lap	Points	St. Triple Jump	Points	Shot	Points	Total
	William Brennan	WESPA	W			50.6	32	7.12	40			#VALUE!
596	Ethan Gligeours	West Cheshire	w	25.2	23			6.47	33	7.48	29	85
	Cameron Scott Allan	Liverpool	W									#VALUE!
597	Harley Shakespeare-Wetton	West Cheshire	W	26.8	15					3.83	6	#VALUE!

## **Sp***ertshall*

Sportshall Athletics is thriving!

- We are the most popular School Sports programme in the UK.
- We annually engage over 2 million children in our programme pathway.
- Many past and present Olympic athletes have developed through our programmes.

Could your Company help us develop the next generation of happy and healthy young people?

Please contact us at - adam@sportshall.org or visit www.sportshall.org



The Sportshall Team is grateful to the support from Eveque Leisure Equipment Ltd who provide assistance for key grassroots development programmes such as the Sportshall UK Championships.

Eveque would be delighted to provide your School or Club with a full range of Sporting Equipment. Please visit <u>www.eveque.co.uk</u> or contact <u>info@eveque.co.uk</u>. Schools do not need an account and can pay by pro-forma invoice.









The Sportshall Team would also like to thank England Athletics and the other home nations who place Sportshall Athletics at the core of their Schools and Clubs development pathway.



A particular mention must be made to the Amateur Athletic Association who have remained a supportive partner to Sportshall Athletics.

